

SAE Series

150W High Efficiency Dimmable Driver

Features

- For LED Outdoor & Industrial Application
- Wide Input Range for Worldwide use (up to 305Vac)
- Built-in PFC Function: up to PF 0.99
- IP67 Design for Outdoor Installation
- Suitable to Dry, Damp, Wet Location
- High Surge Protection: 4kV/6kV(IEC61000-4-5)
- · 1-10V / PWM Dimming Function
- · High Reliability & Long Life 50,000hrs
- · Constant Current Design/ Low Ripple Current
- · Isolation Class II Design, No F.G
- Type HL LED Driver for use in Class I Division 2 hazardous location luminaires.
- · All-Round Protections: Short Circuit/ Over Power / Over Voltage/ Over Temperature
- · Safety: Meet IEC61347-2-13, UL8750 & EMI EN55015
- Pulse level ≤5%



SAE-150-700

D Type(0.7A / 1.4A / 2.1A): IP67 rated with 1-10V Dimming Function

D Type(2.8A / 3.15A): IP67 rated with 1-10V, PWM Dimming Function

Blank Type: IP67 rated and without Dimming Function

R Type: IP65 rated and output current can be adjusted through internal potentionmeter

$IP67 \ \, \boxdot{}^{\text{Type}} \ \, \rightleftarrows \ \, \texttt{C} \ \, \varTheta \ \, \circlearrowleft \ \, \texttt{SELV} \ \, \Tau L \ \, \varTheta L$

Model Name		SAE-150-700-D	SAE-150-1400-D	SAE-150-2100-D	SAE-150-2800-D	SAE-150-3150-D
Output	Rated Power	150W	150W	150W	150W	150W
	Output Voltage	165-215V	66-107V	51-71V	30-54V	30-48V
	Rated Current	700mA	1.4A	2.1A	2.8A	3.15A
	CURRENT ADJ. RANGE	350 ~ 700mA	700 ~ 1400mA	1050 ~ 2100mA	1400 ~ 2800mA	1575 ~ 3150mA
		Can be adjusted by internal potentiometer for R Type only				
	Output Current Accuracy	±5%	±5%	±5%	±5%	±5%
	Output Ripple Current[2]	±5%	±5%	±5%	±5%	±5%
	Line Regulation	±0.5%	±0.5%	±0.5%	±0.5%	±0.5%
	Turn On Delay Time, Rise time	≤1s max ;≤300ms max				
Input	Input Voltage/ Frequency[3]	90~305Vac/ 47~63Hz (Please refer to Static Curve)				
	Power Factor (typ.)	PF ≥ 0.99/120Vac, PF ≥ 0.97/230Vac, PF ≥ 0.94/277Vac at full load				
	Efficiency (max.)	91.5%	91%	91%	91%	91%
	Total Harmonic Distortion[4]	THD <20% (Output Load	THD <20% (Output Loading ≥50% at 120Vac/230Vac, Output Loading ≥75% at 277Vac)			
	AC Current (typ.)	≤1.5A /120Vac ; ≤0.8A /230Vac ; ≤0.8A /277Vac				
	Inrush Current (typ.)	50A at 230Vac, 25°C cold start				
	Leakage Current	≤0.75mA/277Vac				
Environment	Operating Temperature	-40°C ~ +70°C (Please Refer to "Derating Curve")				
	Operating Humidity	10~95% RH non-condensing				
	Storage Temperature, Humidity	-40°C~+85°C, 10~95%RH				
	Vibration	0.02g²/Hz at 5 Hz sloping to 0.04g²/Hz at 20 Hz, and maintaining 0.04g²/Hz from 20 Hz to 500 Hz at a constant acceleration of 4.43G for 30 minutes per axis for all three axes				
Protection Safety & EMC	Over Voltage Protection	<250V	<135V	<100V	<80V	<70V
		Protection Type: Shut down and latch off, re-power on to recover Recovers automatically after fault condition is removed				
	Short Circuit Protection	Shut down and latch off, re-power on to recover			Recovers automatically after fault condition is remove	
	Over Temperature Protection	Shut down and latch off, re-power on to recover Recovers automatically after fault condition is remove				
	Safety Standards	UL8750, CSA-C22.2 No. 250.13, EN61347-1, EN61347-2-13 Approved.				
	EMC Standard	Compliant with EN55015/CISPR22 CLASS B, Compliant with EN61000-3-2 Class C (≥60% load), EN61000-3-3				
	Surge Protection	Differential Mode: 4KV; Common Mode: 6KV				
	Withstand Voltage (Hipot)	I/P-O/P 3750Vac, I/P-CASE 3000Vac, O/P-CASE 3000Vac				
	Isolation Resistance	I/P-CASE ,O/P-CASE: 100M ohm @ 500Vdc/ 25°C				
Others	Life Time [5]	50,000 hours at Tcase of ≤ 75°C				
	MTBF	200,000 hours, MIL-HDBK-217F(25°C)				
	Dimension (LxWxH)	250 x 60.5 x 38 mm				
	Net Weight / Packing	1100g; 10 pcs / box				

- 1. All data NOT specially mentioned are measured at 230Vac/ 50Hz input, full load and 25°C of ambient temperature.

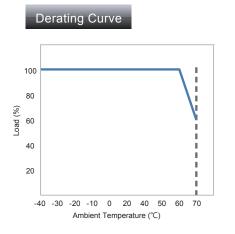
 2. The ripple current must be measured under the condition of AC coupling & 20MHz bandwidth. (Rated input and rated output)
- 3. Derating may be needed under low input voltages. Please check the static characteristics for more details.
 4. Measured at rated output voltage. Measured at 230Vac/50Hz input, rated load.

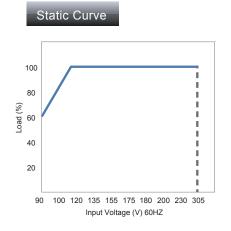
- 5. The input voltage information on the label should be marked ±10% less than the original input voltage, to conform with safety regulations.

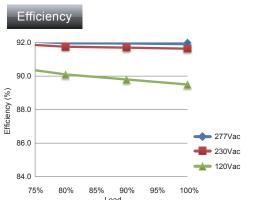
 6. The power supply is considered as a component that will be operated in combination with final equipment. Since EMC performance will be affected by the complete installation, the final luminary manufacturers must re-qualify EMC Directive on the complete installation again.

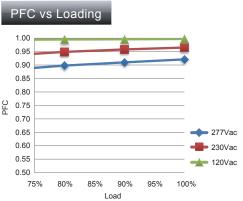


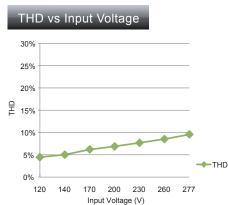






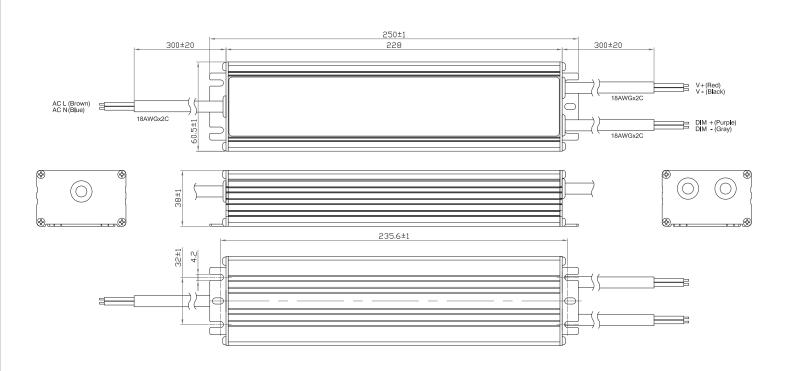






D Type(Dimming): SAE-150-(700/1400/2100)-D

Unit: mm

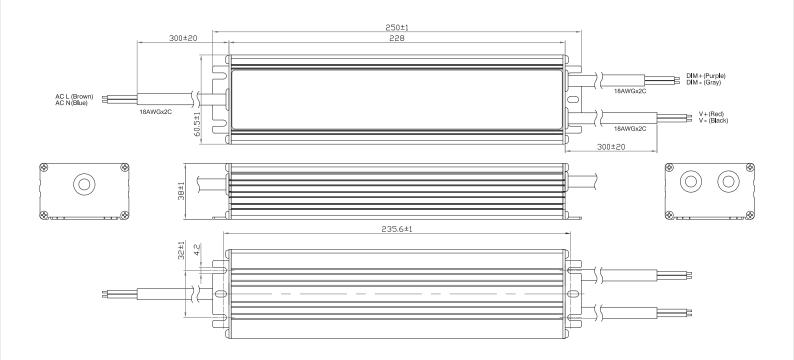


FSP TECHNOLOGY INC. (Russia Office)

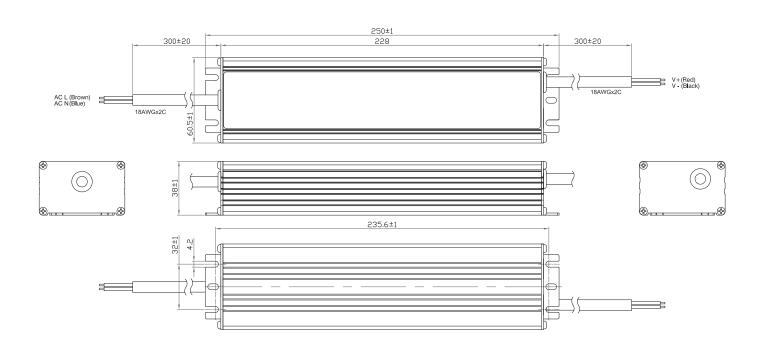


D Type(Dimming): SAE-150-(2800/3150)-D

Unit: mm



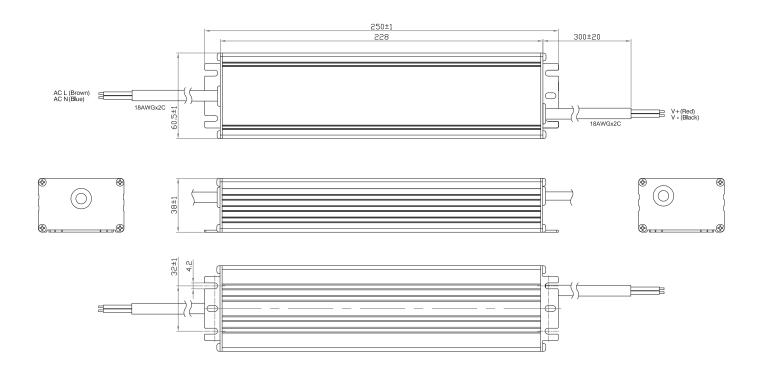
Blank Type(Non-dimming): SAE-150-(700/1400/2100)



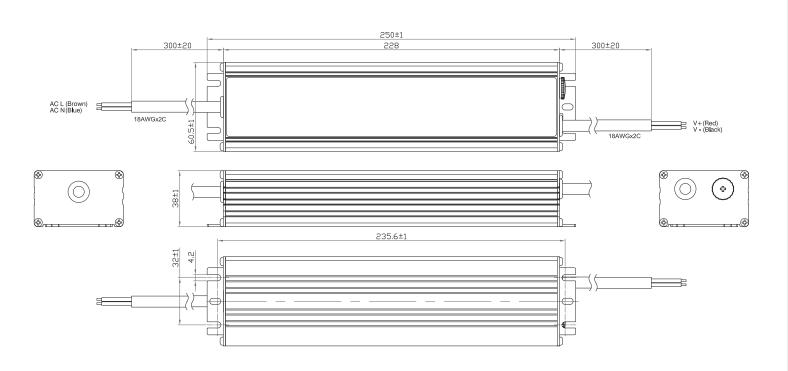


Blank Type(Non-dimming): SAE-150-(2800/3150)

Unit: mm



R Type(with VR): SAE-150-XXX-R



FSP TECHNOLOGY INC. (Russia Office)